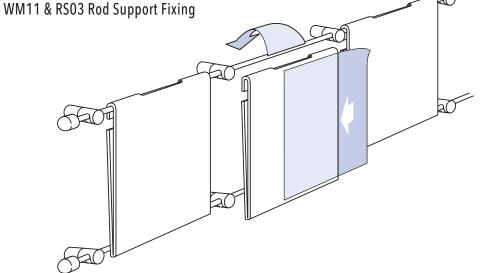
## **INSTALLATION GUIDE**

# HOOK-ON ACRYLIC HOLDERS MOUNTED TO 6MM ROD SYSTEMS



**IMPORTANT:** It is essential to choose the right type of screw for fixing these supports to your wall (see diagrams below).

1) Select the first point at which rod is to start. Affix the brass fitting (A), or PO2 nickel support (A1) to wall using a suitable fixing depending on the wall type:

- for wood stud walls use a wood screw.
- for cavity/plaster wall use a spring toggle bolt or twist-n-lock anchors.
- for solid/concrete wall use a raw-plug and screw.

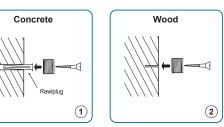
2) Using a measuring tape and a leveler; mark all fixing points as required in order to fit your acrylic pocket format, or any other hook-on acrylic accessories, and repeat procedure for all brass fittings (A-A1). 3) Affix all wall supports (B-B1) onto the brass fittings (A-A1).

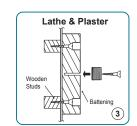
4) Loosen the set screws on the wall supports (B-B1), and slide the rod (C-C1) into the open cavities at required position. Then tighten back the set screws with Allen Key provided. Rod needs to be cut to size before attaching to the wall.

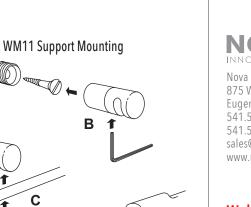
5) Attach the decorative end cap (**D-D1**) to both ends of rod.

6) Attach your acrylic accessories (E) to the rod.

**NOTE:** For lightweight display components such as small and medium size acrylic frames and holders Nova Display Systems provides twist-n-lock anchors. It is at your discretion to use the anchors provided or use similar product rated for 50 to 75 lb weight limit.







Ε

Nova Display Systems, Inc. 875 Wilson St., Ste. A-B Eugene, OR 97402 541.505.7450 541.505.9919 fax sales@novadisplay.com www.novadisplaysystems.com

## Wall Display Concept

#### ID: DC2200 DC2201 DC2202 DC2204

Title: Info/Poster Wall Display

## **Installation Guide**

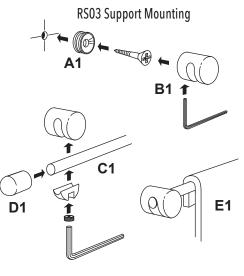
#### ID: DC2200-INST DC2201-INST DC2202-INST DC2204-INST

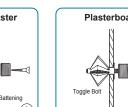
**NOTE:** It is important to check the strength of the wall fixing(s). Nova Display Systems takes no responsibility for incorrect installation. This responsibility relies with the installer.

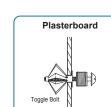
Note: This drawing is the property of Nova Display Systems and is not to be reproduced or copied in whole or in part. It is only to be used for the project and site specifically identified herein and is not to be used on any other projects, or for the purpose of manufacturing and reproduction. It is to be returned upon request.

## Sheet:

Page: 1 of 1 Scale: n/a







(4)